



High-throughput FISH image analysis pipeline using OMERO.

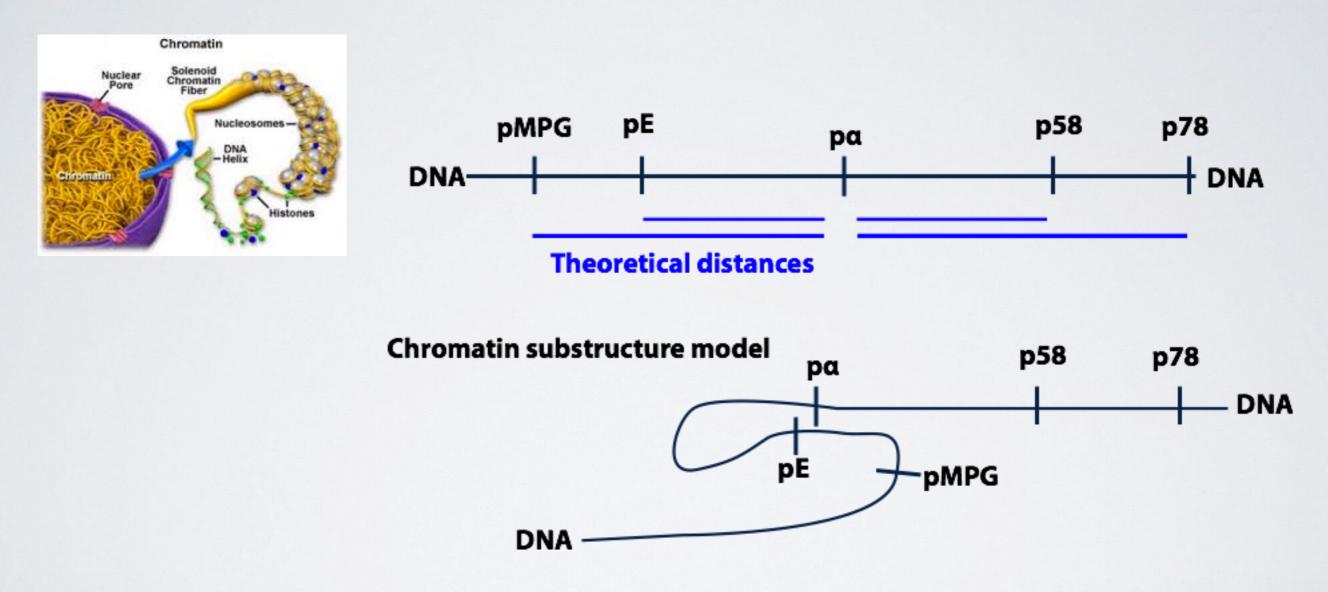
by Dominic Waithe





earch MRC

CHROMATIN STRUCTURE



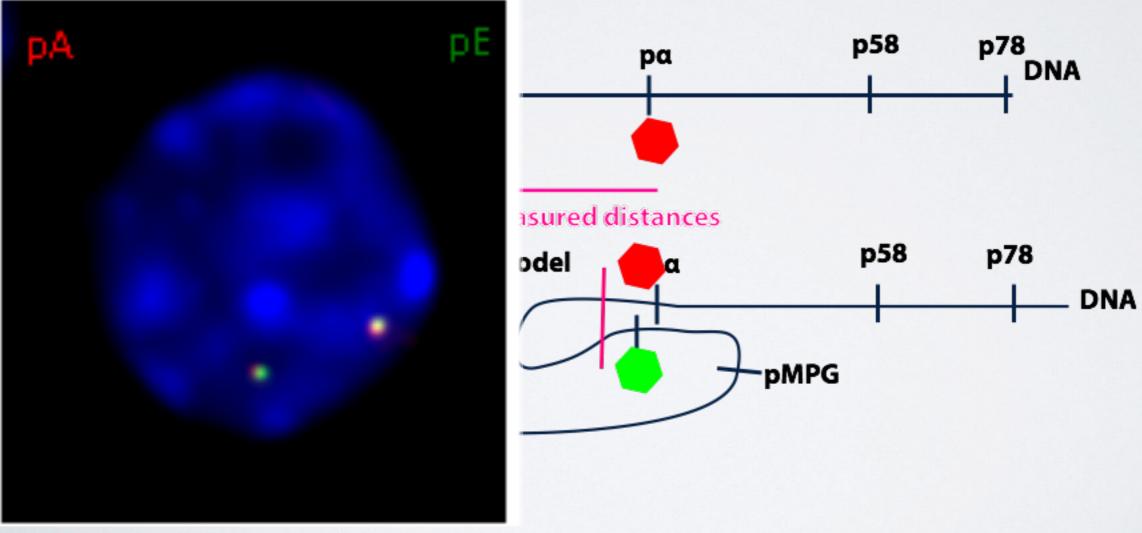
The alpha-globin gene is an important gene in the maturation of erthyoblasts

source: Veronica Buckle, Jill Brown

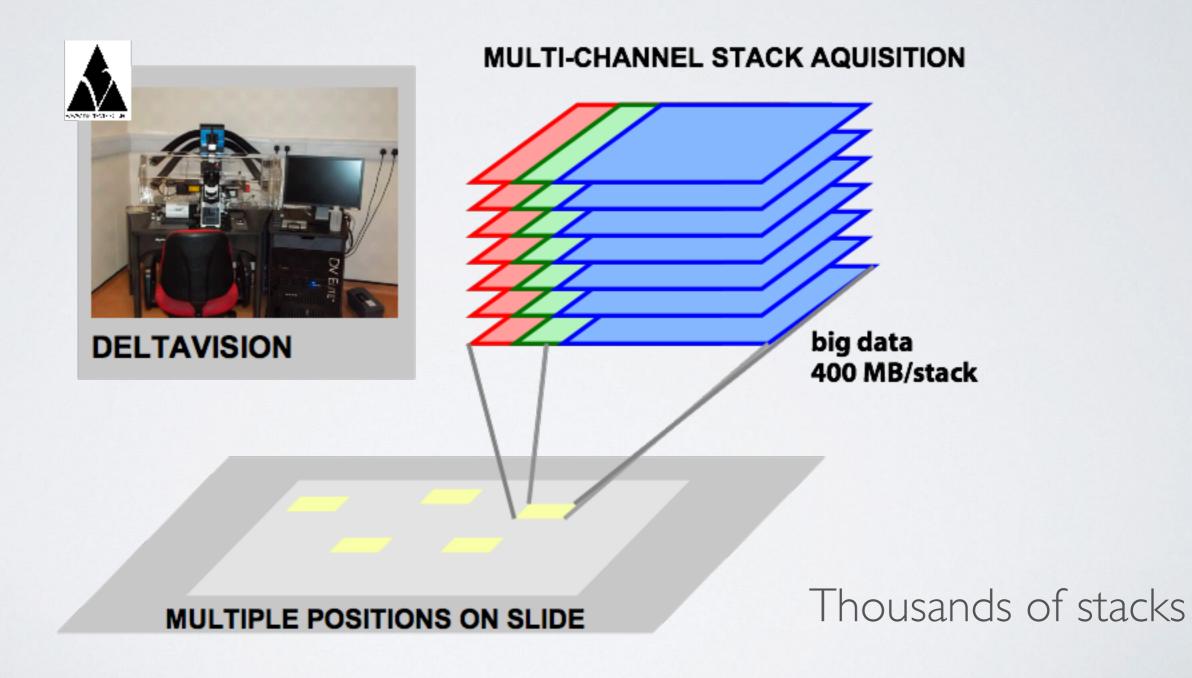
FLUORESCENCE IN-SITU HYBRIDISATION LABELLING

FISH labelling

Chromatin linear model

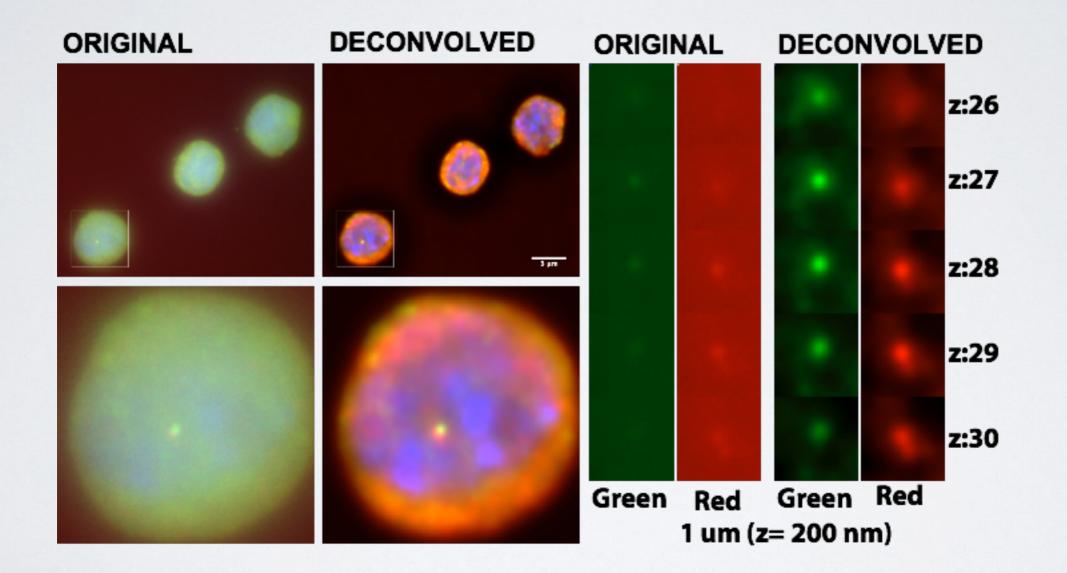


ACQUISITION



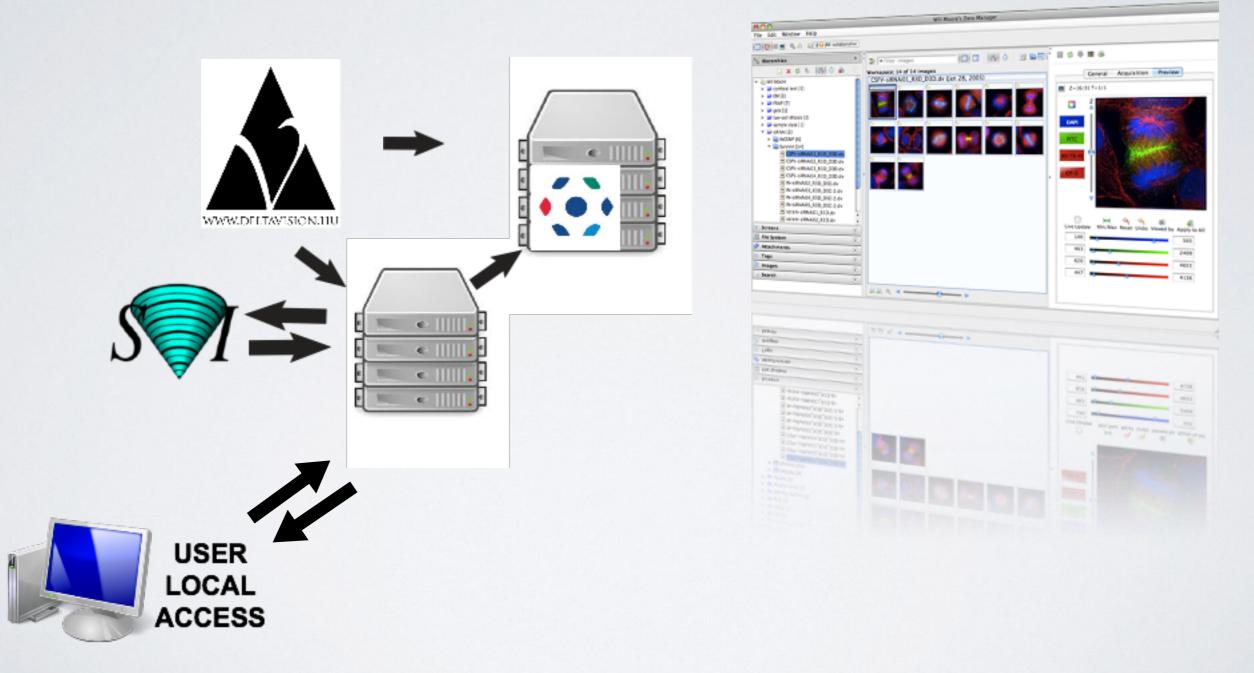
Soon we move on to super-resolution imaging

DECONVOLUTION WITH HUYGENS



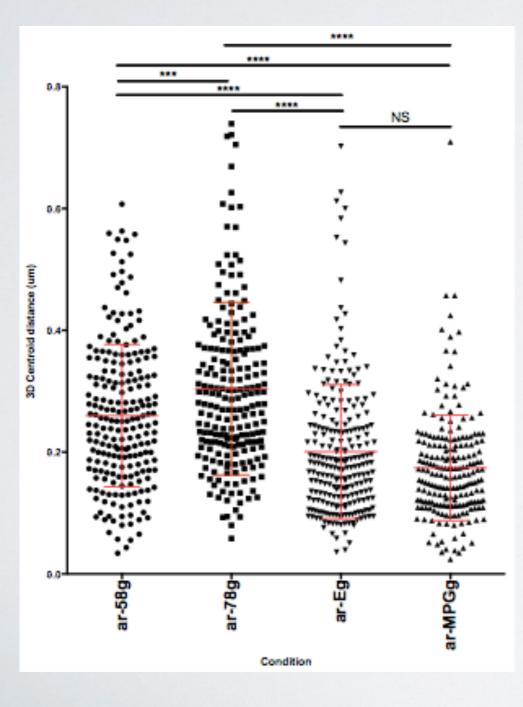
Run in batch-mode, worth doing for this application

DATA PROCESSING AND ARCHIVING

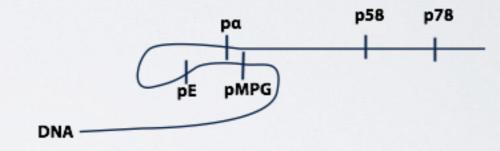


OMERO's role has been so far for archiving

EXAMPLE DATA



DNA secondary structure model



Brackley, Chris A., Jill M. Brown, Dominic Waithe, Christian Babbs, James Davies, Jim R. Hughes, Veronica J. Buckle, and Davide Marenduzzo.
 "Predicting the three-dimensional folding of cis-regulatory regions in mammalian genomes using bioinformatic data and polymer models." *Genome Biology*:1601.02822 (2016).

REANALYSIS

PARISON OF FOCI CENTER DETECTION METHOD

ACCESS DATA DIRECTLY IN OMERO

		Ubuntu virtual [Running]	0.8
• • •	Oracle VM VirtualBox Manager	😣 🔿 🗊 File Edit View History Bookmarks Tools Help 🏦 🖬 🕕 🐗 15:09 🥸	
New Settings Discard Start		about:srestore × 🖭 IPython Das × 🖭 Untitled0 × 🖭 IPython Das × 🖭 Untitled0 × 🕂	
Ubuntu_virtual	General	(€) () 127.0.0.1:8888/3c578eee-d658-402c-8c25-46b1! C Q Search ☆ 會 ♥ ■	
Mavericks_virtual	Name: Ubuntu_virtual Operating System: Ubuntu (64-bit)	IP[y]: Notebook Untitled0 (autosaved)	0.6-
	System	File Edit View Insert Cell Kernel Help	
Win_virtual Powered Off OMERO.vm-5.1.2-b45	Base Memory: 4096 MB Boot Order: Floppy, Optical, Hard Disk Acceleration: VT-x/AMD-V, Nested Paging		
Powered Off			
Win10_virtual	Display	In []: from omero import BlitzGateway	uri) ə:
Ubuntu test Powered Off	Video Memory: 50 MB Remote Desktop Server: Disabled Video Capture: Disabled	In []:	0.4- 10 10
	Storage		5 5
	Controller: IDE IDE Secondary Master: [Optical Drive] Empty Controller: SATA SATA Port 0: Ubuntu virtual.vdi (Normal, 19.53		uter the second se
- State of the second s			0.2
		a	
			0.0
			Threshold 3D Gaussian and centroid fit
		🧕 💿 📮 🌽 🛄 🕼 Left 🕷 🏑	

Access data using python through virtual machine or through FIJI

WHAT NEXT

Thorough comparison of all available automated detection and localisation methods for foci.

Better integration with OMERO









Nanoscopy Oxford

MRC Council EPSRC BBSRC UNIVERSITY OF OXFORD

× El Lightning Talks - Google ×

- Thanks to:
- Molecular Heamatology group: Veronica Buckle, Jill Brown
- More More More More More Message Message Seech Wetter
 More More Message Mess
- Wolfson Imaging Group: Christian Eggeling, Chris Lagerholm, Esther Garcia
- Members of CBRG
- Members of Micron

https://github.com/dwaithe https://twitter.com/dwaithe